ituulcu.

ONE CART WITH UNLIMITED SOLUTIONS



One cart with unlimited solutions, iTOOLco's new Material Management System will handle a wide range of material. The innovative base design allows contractors to simply swap out upright brackets to accommodate anything from bundles of unistrut, to master bundles of 4" pipe, to a customized pipe tree setup. This stackable space saving design results in fewer individual carts being needed throughout the construction process. Another unique feature of the Material Management System is the ability to couple the carts together to accommodate longer materials such as 20' lengths of pipe, prefabricated racking or even bundles of cable tray. When coupled together, the cart offers a "360 degree easy pivot" whereby the coupled carts pivot on the center wheels making turning longer material a snap. In addition, the cart's wheels can fold up prior to transport so the load sits directly on the deck of a transportation vehicle for a much more stable and safe ride. Finally, unloading and loading the carts is a breeze with the built in fork pockets.



Interchangeable Uprights



Multiple Uprights Designed for Unique Josbite Applications



Extendable Cart Design

FASTER SAFER WORKSPACE

HOW TO PICK OUT THE CART YOU WANT

STEP 1: Pick out your base Length:



Standard: 38"L x 34"W PART # MMS01



Long: 43.2"L X 34"W PART # MMS02

STANDARD OR LONG
UNEXTENDED BASE EXAMPLE:



If you want an extended cart, you will need to order an extension kit as well:



Long: 43.2"L x 34"W PART # MMSA01 STANDARD OR LONG EXTENDED BASE EXAMPLE:



STEP 2: Pick out your caster type:

STANDARD DUTY (1,000 LB RATED EACH)



FIXED CASTER SET

PART # MMSFDS



SWIVEL CASTER SET

PART # MMSSDS



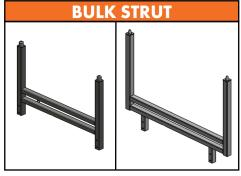


FIXED CASTER SET
PART # MMSHDF

SWIVEL CASTER SET PART # MMSHDS

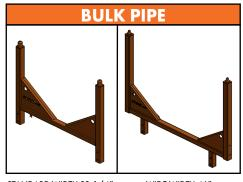
Note: Each caster set is sold as a set of two, to make a complete cart you will need two sets of casters. If you have an expanded cart, you will need one additional set of swiveling casters per extension kit.

STEP 2: Pick out your uprights:



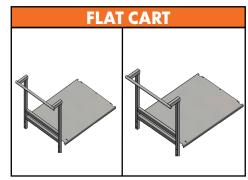
STANDARD WIDTH 32-1/4" WIDE WIDTH 46"

PART # MMS-BSS PART # MMS-BSW



STANDARD WIDTH 32-1/4" WIDE WIDTH 46"

PART # MMS-BPS PART # MMS-BPW



STANDARD LENGTH 32-1/4" LONG LENGTH 46"

PART # MMS-PCS PART # MMS-PCL



PIPE TREE

ONE LENGTH AVAILABLE
PART # MMS-PT

The Pipe Tree upright is only compatible with the MMS02 base type.



CARTS WITH A 44" STANDARD BASE



PURCHASE THESE ITEMS TO MAKE THIS CART:

PART NUMBER	DESCRIPTION	QTY.
MMS01	44" Cart Base	1
MMS-BSS	Standard Width Strut Arms	2
PICK YOUR CASTER TYPE		
MMSSD	Standard Duty 4 Caster Pack	1
MMSHD	Heavy Duty 4 Caster Pack	1
		$\overline{}$



PURCHASE THESE ITEMS TO MAKE THIS CART:

DESCRIPTION	QTY.
44" Cart Base	1
Wide Width Strut Arms	2
Standard Duty 4 Caster Pack	1
Heavy Duty 4 Caster Pack	1
	44" Cart Base Wide Width Strut Arms Standard Duty 4 Caster Pack



PURCHASE THESE ITEMS TO MAKE THIS CART:

PART NUMBER	DESCRIPTION	QTY.
MMS01	44" Cart Base	1
MMS-BPS	Standard Width Pipe Arms	2
PICK YOUR CASTER TYPE		
MMSSD	Standard Duty 4 Caster Pack	1
MMSHD	Heavy Duty 4 Caster Pack	1
ľ		



PURCHASE THESE ITEMS TO MAKE THIS CART:

PART NUMBER	DESCRIPTION	QTY.
MMS01	44" Cart Base	1
MMS-BPW	Wide Width Pipe Arms	2
PICK YOUR CASTER TYPE		
MMSSD	Standard Duty 4 Caster Pack	1
MMSHD	Heavy Duty 4 Caster Pack	1



PURCHASE THESE ITEMS TO MAKE THIS CART:

		•
MMS01	44" Cart Base	1
MMS-PCIS	Flat Cart	2
PICK YOUR CASTER TYPE		
MMSSD	Standard Duty 4 Caster Pack	1
MMSHD	Heavy Duty 4 Caster Pack	1



CARTS WITH A 49" LONG BASE





PURCHASE THESE ITEMS TO MAKE THIS CART:

PART NUMBER	DESCRIPTION	QTY.
MMS02	49" Cart Base	1
MMS-BSS	Wide Width Strut Arms	2
PICK YOUR CASTER TYPE		
MMSSD	Standard Duty 4 Caster Pack	1
MMSHD	Heavy Duty 4 Caster Pack	1



PURCHASE THESE ITEMS TO MAKE THIS CART:

PART NUMBER	DESCRIPTION	QTY.
MMS02	49" Cart Base	1
MMS-BSW	Wide Width Strut Arms	2
PICK YOUR CASTER TYPE		
MMSSD	Standard Duty 4 Caster Pack	1
MMSHD	Heavy Duty 4 Caster Pack	1



PURCHASE THESE ITEMS TO MAKE THIS CART:

PART NUMBER	DESCRIPTION	QTY.
MMS02	49" Cart Base	1
MMS-BPS	Standard Width Pipe Arms	2
PICK YOUR CASTER TYPE		
MMSSD	Standard Duty 4 Caster Pack	1
MMSHD	Heavy Duty 4 Caster Pack	1



PURCHASE THESE ITEMS TO MAKE THIS CART:

PART NUMBER	DESCRIPTION	QTY.
MMS02	49" Cart Base	1
MMS-BPW	Wide Width Pipe Arms	2
PICK YOUR CASTER TYPE		
MMSSD	Standard Duty 4 Caster Pack	1
MMSHD	Heavy Duty 4 Caster Pack	1
MMSHD	Heavy Duty 4 Caster Pack	



PURCHASE THESE ITEMS TO MAKE THIS CART:


PART NUMBER	DESCRIPTION	QTY.
MMS02	49" Cart Base	1
MMS-PCL	Flat Cart	2
PICK YOUR CASTER TYPE		
MMSSD	Standard Duty 4 Caster Pack	1
MMSHD	Heavy Duty 4 Caster Pack	1

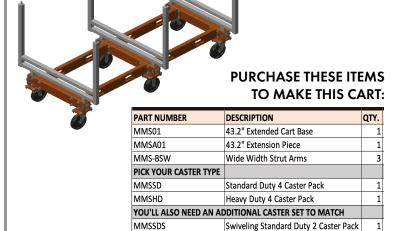


PURCHASE THESE ITEMS TO MAKE THIS CART:

PART NUMBER	DESCRIPTION	QTY.
MMS02	49" Cart Base	1
MMS-PT	Pipe Tree	2
PICK YOUR CASTER TYPE		
MMSSD	Standard Duty 4 Caster Pack	1
MMSHD	Heavy Duty 4 Caster Pack	1







Swiveling Heavy Duty 2 Caster Pack

MMSHDS










CARTS WITH A 95" LONG EXTENDED BASE






PURCHASE THESE ITEMS TO MAKE THIS CART:

PART NUMBER	DESCRIPTION	QTY.
MMS02	43.2" Extended Cart Base	1
MMSA02	43.2" Extension Piece	1
MMS-BSS	Standard Width Strut Arms	3
PICK YOUR CASTER TYPE		
MMSSD	Standard Duty 4 Caster Pack	1
MMSHD	Heavy Duty 4 Caster Pack	1
YOU'LL ALSO NEED AN ADDITIONAL CASTER SET TO MATCH		
MMSSDS	Swiveling Standard Duty 2 Caster Pack	1
MMSHDS	Swiveling Heavy Duty 2 Caster Pack	1
		-




PURCHASE THESE ITEMS TO MAKE THIS CART:

PART NUMBER	DESCRIPTION	QTY.
MMS02	43.2" Extended Cart Base	1
MMSA02	43.2" Extension Piece	1
MMS-BSW	Wide Width Strut Arms	3
PICK YOUR CASTER TYPE		
MMSSD	Standard Duty 4 Caster Pack	1
MMSHD	Heavy Duty 4 Caster Pack	1
YOU'LL ALSO NEED AN ADDITIONAL CASTER SET TO MATCH		
MMSSDS	Swiveling Standard Duty 2 Caster Pack	1
MMSHDS	Swiveling Heavy Duty 2 Caster Pack	1



PURCHASE THESE ITEMS TO MAKE THIS CART:

PART NUMBER	DESCRIPTION	QTY.
MMS02	43.2" Extended Cart Base	1
MMSA02	43.2" Extension Piece	1
MMS-BPS	Standard Width Pipe Arms	3
PICK YOUR CASTER TYPE		
MMSSD	Standard Duty 4 Caster Pack	1
MMSHD	Heavy Duty 4 Caster Pack	1
YOU'LL ALSO NEED AN ADDITIONAL CASTER SET TO MATCH		
MMSSDS	Swiveling Standard Duty 2 Caster Pack	1
MMSHDS	Swiveling Heavy Duty 2 Caster Pack	1



PURCHASE THESE ITEMS TO MAKE THIS CART:

PART NUMBER	DESCRIPTION	QTY.
MMS02	43.2" Extended Cart Base	1
MMSA02	43.2" Extension Piece	1
MMS-BPW	Wide Width Pipe Arms	3
PICK YOUR CASTER TYPE		
MMSSD	Standard Duty 4 Caster Pack	1
MMSHD	Heavy Duty 4 Caster Pack	1
YOU'LL ALSO NEED AN ADDITIONAL CASTER SET TO MATCH		
MMSSDS	Swiveling Standard Duty 2 Caster Pack	1
MMSHDS	Swiveling Heavy Duty 2 Caster Pack	1



PURCHASE THESE ITEMS TO MAKE THIS CART:

PART NUMBER	DESCRIPTION	QTY.
MMS02	43.2" Extended Cart Base	1
MMSA02	43.2" Extension Piece	1
MMS-PCL	Flat Cat (Long)	2
PICK YOUR CASTER TYPE		
MMSSD	Standard Duty 4 Caster Pack	1
MMSHD	Heavy Duty 4 Caster Pack	1
YOU'LL ALSO NEED AN ADDITIONAL CASTER SET TO MATCH		
MMSSDS	Swiveling Standard Duty 2 Caster Pack	1
MMSHDS	Swiveling Heavy Duty 2 Caster Pack	1



PURCHASE THESE ITEMS TO MAKE THIS CART:

1
1
3
1
1
1
1