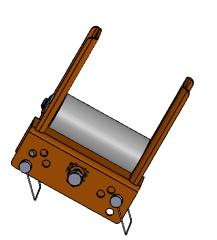
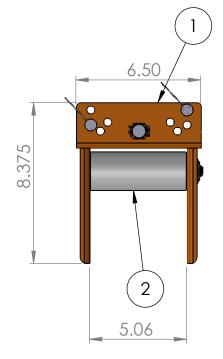
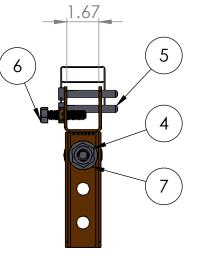
PART NUMBER	DESCRIPTION	QTY.
TR-403	5" straight Frame	1
SP-115	Alum Roller w/Bearings	1
HW-174	5/8" 11t x 6" Bolt	1
Hw-182	5/8" nyloc nut	1
HW-252	3/8 Pin w/ retainer	2
HW-161	1.75" - 1/2 13t Bolt	1
HW-176	5/8" SAE Washer	2
	TR-403 SP-115 HW-174 Hw-182 HW-252 HW-161	TR-403 5" straight Frame   SP-115 Alum Roller w/Bearings   HW-174 5/8" 11t x 6" Bolt   Hw-182 5/8" nyloc nut   HW-252 3/8 Pin w/ retainer   HW-161 1.75" - 1/2 13t Bolt







	3

UNLESS OTHERWISE SPECIFIED:		NAME	DATE	2-			(865)670-3713		
DIMENSIONS ARE IN INCHES TOLERANCES:	DRAWN		Ш́Ц	(805)070-5715					
ANGULAR: MACH +1/4*BEND ±.03 TWO PLACE DECIMAL ±.01 THREE PLACE DECIMAL ±.005	CHECKED			TITLE:					
	ENG APPR.				Straight 5" tray roller				
	Q.A.				0110				
INTERPRET GEOMETRIC TOLERANCING PER:	PROPRIETARY AND CONFIDENTIAL								
MATERIAL	THE INFORMATION CONTAINED IN THIS DRAWING IS THE SOLE PROPERTY OF I TOOL CO. ANY REPRODUCTION IN PART OR AS A WHOLE WITHOUT THE WRITTEN PERMISSION OF		SIZE DWG. NO. TRST05						
FINISH \$\$\$\$\$\$									
DO NOT SCALE DRAWING	i tool co. IS prohibited.		SCAI	E: 1:5	WEIGHT:	SHEET 1 OF 1			
3			2				1		